

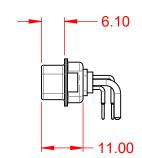
**TOLERANCE** UNLESS OTHERWISE SPECIFIED

.X ±0.25 .XX ±0.13 .XXX ±0.05

THIS IS A C.A.D. GENERATED DRAWING DO NOT MAKE MANUAL REVISIONS TO MASTER.



ISSUE NUMBER ORIGINAL





MATERIAL:

**HOUSING:** THERMOPLASTIC POLYESTER, UL94V-0

SHELL: STEEL, TIN PLATED

CONTACT: COPPER ALLOY, 30µ" GOLD PLATED

**OPERATING TEMPERATURE:** -55°C ~ 125°C

POWER/CO-AX CONTACT RATING: 10A (CURRENT)

(IF PRESENT)

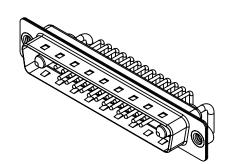
SIGNAL CONTACT CURRENT RATING: 5A PER CONTACT

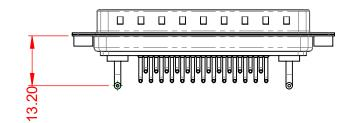
SIGNAL CONTACT RESISTANCE: 10mΩ MAX.

**INSULATOR RESISTANCE:** 5000MΩ min.

**DIELECTRIC** 

WITHSTANDING VOLTAGE: 1000V AC rms





## **COMBINATION D-SUB**



EDAC INC TORONTO, ONTARIO CANADA

THESE DRAWINGS AND SPECIFICATIONS ARE THE PROPERTY OF EDAC INC..AND SHALL NOT BE REPRODUCED, OR COPIED OR USED AS THE BASIS FOR THE MANUFACTURE OR SALE OF APPARATUS WITHOUT WRITTEN PERMISSION.

| SW REFERENCE NO.: 629 COMBO ASSEMBLY |                    |  |  |
|--------------------------------------|--------------------|--|--|
| DRAWN: C.B                           | DATE: JAN. 01/2019 |  |  |
| CHECKED:                             | DATE:              |  |  |
| SCALE: (IN C.A.D. 1:1)               | SHEET 1 OF 2       |  |  |
| DRAWING NUMBER: 629-27W2640-1T2      |                    |  |  |

629-27W2640-1T2

PART NUMBER:

THIS SERIES FULLY CONFORMS TO THE EUROPEAN UNION DIRECTIVES 2011/65/EU FOR RoHS COMPLIANCY.

12.50 8.30

TOLERANCE UNLESS OTHERWISE SPECIFIED

.X ±0.25 .XX ±0.13 .XXX ±0.05

THIS IS A C.A.D. GENERATED DRAWING DO NOT MAKE MANUAL REVISIONS TO MASTER.



ISSUE NUMBER (1) **ORIGINAL** 

00 2W2

2WK2

o(∵o∵ 5W1

0000

3W3



0...0 7W2



0000000

13W3

000000 5W5

0......0

9W4

(\*\*\*\*:0\*\*\*\*\* 21W1

17W2

000000:::

000000

13W6

17W5

00000000 8W8

00\*\*\*\*\*\*\*\*\* 25W3



00\*\*\*\*\*\*00

21W4

0000000



24W7



43W2

47W1

**COMBINATION D-SUB** 

YOUR CONNECTION TO QUALITY & SERVICE

EDAC INC TORONTO, ONTARIO CANADA

THESE DRAWINGS AND SPECIFICATIONS ARE THE PROPERTY OF EDAC INC..AND SHALL NOT BE REPRODUCED,OR COPIED OR USED AS THE BASIS FOR THE MANUFACTURE OR SALE OF APPARATUS WITHOUT WRITTEN PERMISSION.

| SW REFERENCE NO.:               | : 629 COMBO ASSEMBLY |       |      |       |    |  |
|---------------------------------|----------------------|-------|------|-------|----|--|
| DRAWN: C.B                      |                      | DATE: | JAN. | 01/20 | 19 |  |
| CHECKED:                        |                      | DATE: |      |       |    |  |
| SCALE: N.T.S                    |                      | SHEET | 2    | OF    | 2  |  |
| DRAWING NUMBER: 629-27W2640-1T2 |                      | ISSU  | JΕ   |       |    |  |

629-27W2640-1T2

PART NUMBER:

COMPLIANT