

1211202

https://www.phoenixcontact.com/us/products/1211202

Please be informed that the data shown in this PDF document is generated from our Online Catalog. Please find the complete data in the user documentation. Our General Terms of Use for Downloads are valid.



CHARX connect universal, Vehicle charging inlet, for charging with alternating current (AC) and with direct current (DC), CCS type 2, IEC 62196-2, IEC 62196-3, 200 A / 1000 V (DC), 32 A / 250 V (AC), Single wires, length: 2 m, locking actuator: 24 V, 4-pos., Front and rear mounting, M6, housing: black, A protective cap is supplied as standard for the DC and AC contacts.

# **Product Description**

Vehicle charging inlet for charging with alternating current (AC) and direct current (DC), compatible with type 2 AC and CCS vehicle charging connectors (EVSE), for installation in electric vehicles (EV).

## Your advantages

- · Complete product range
- · Uniform, space-saving dimensions for the installation space and the screw connection points of all Phoenix Contact vehicle charging inlets
- Developed and produced in accordance with the IATF 16949 automotive standard and ISO 9001
- · Integrated interlock during charging
- · Manual emergency release of the locking actuator
- · Protected and sealed against dirt and water with a high degree of protection

## **Commercial Data**

Item number	1211202
Packing unit	1 pc
Minimum order quantity	1 pc
Sales Key	EM01
Product Key	XWCAID
GTIN	4063151284305
Weight per Piece (including packing)	5.87 kg
Weight per Piece (excluding packing)	5.84 kg
Customs tariff number	85444290
Country of origin	PL



A protective cap is supplied as standard for the DC and AC

1211202

https://www.phoenixcontact.com/us/products/1211202

# **Technical Data**

General

## Notes

oduct properties	
Product type	Vehicle charging inlet
Product family	CHARX connect universal
Application	for charging with alternating current (AC) and with direct current (DC)
	for installation in electric vehicles (EV)
	Combined Charging System
Locking type	Locking in the inserted state with a locking mechanism
Charging standard	CCS type 2
Charging mode	Mode 2, 3, 4

contacts.

## Electrical properties

Type of signal transmission	Pulse width modulation with modulated Powerline communication in accordance with ISO/IEC 15118 / DIN SPEC 70121
Note on the connection method	Crimp connection, cannot be disconnected
Insulation resistance	> 200 MΩ
Coding	4.7 kΩ (between PE and PP)
Temperature measurement	DC contacts: 2x PT1000 (DIN EN 60751)
Temperature monitoring	AC contacts: PTC chain (DIN□EN□60738-1)
Type of charging current	AC single-phase
Charging power	8 kW
Charging current	32 A
Type of charging current	DC
Charging power	200 kW
Charging current	200 A
Type of charging current	DC Boost Mode
Charging power	up to 500 kW (Boost Mode, depending on the ambient conditions. For detailed information, see the packing slip in the download area for this item.)
Charging current	up to 500 A (Boost Mode, depending on the ambient conditions. For detailed information, see the packing slip in the download area for this item.)

## Power contact

Number	5 (L1, N, PE, DC+, DC-)
Rated voltage	250 V AC
	1000 V DC
Rated current	32 A AC
	200 A DC



1211202

https://www.phoenixcontact.com/us/products/1211202

Material (Contact surface)

Signal contact	
Number	2 (CP, PP)
Rated voltage	30 V AC
Rated current	2 A
Temperature sensors (PTC chain)	
Sensor type	PTC chain
Standards/regulations	DIN□EN 60738-1
Attachment point	Sensor for the AC contacts
Messbereich_Widerstand	790 Ω 1420 Ω
Resistance	max. 1280 Ω ±5 K
Recommended measured current	≤ 1 mA (U <sub>max</sub> = 16 V DC)
Ambient temperature	-40 °C 130 °C (Operation)
Temperature sensors (Pt 1000)	
Sensor type	Pt 1000
Standards/regulations	DIN EN 60751
Attachment point	2 sensors for the DC contacts
Locking actuator	
Operating voltage	24 V
Note number of positions	4-pos.
Position of the locking actuator	right-side
Locking actuator	
Locking actuator  Operating voltage	24 V
Note number of positions	4-pos.
Position of the locking actuator	right-side
Possible power supply range at the motor	22 V 26 V
Maximum voltage for locking detection	30 V
Typical motor current for locking	0.05 A
Reverse current of the motor	max. 0.5 A
Max. dwell time with reverse current	1s
Recommended adaptation time	600 ms
Pause time after entry or exit path	3 s
Service life insertion cycles	> 10000 load cycles
Lock recognition	available
Mechanical emergency release	available
Ambient temperature (operation)	-30 °C 50 °C
aterial specifications	
Color (Housing)	black (9005)
Color (Mating face)	black (9005)
Material (Housing)	Plastic
	. 19919

Silver



1211202

https://www.phoenixcontact.com/us/products/1211202

# Cable/line

Jable/III le	
Cable length	2 m
Cable type	Single wires
Single wire, cross section	70.00 mm²
Single-core wires for AC	
Cable length	2 m
Cable structure	2 x 6 mm²
Single wire, material	Silicone
Single wire, color	OG
External cable diameter	12.6 mm ±0.2 mm
Cable resistance	≤ 3.2 Ω/km
Single-core wires for DC	
Cable length	2 m
Cable structure	2 x 70 mm²
Single wire, material	Silicone
Single wire, color	OG
External cable diameter	17.9 mm ±0.3 mm
Cable resistance	≤ 0.259 Ω/km
Single-core wire for PE	
Cable length	2 m
Cable structure	1 x 25 mm²
Single wire, material	Silicone
Single wire, color	GN/YE
External cable diameter	8.6 mm ±0.1 mm
Cable resistance	≤ 0.743 Ω/km
Single-core wires for locking actuator	
Cable length	0.5 m
Cable structure	4 x 0.5 mm <sup>2</sup>
Single wire, material	PVC
Single wire, color	BU/RD, BU/GN, BU/YE, BU/BN
External cable diameter	1.6 mm ±0.20 mm
Cable resistance	≤ 37.1 Ω/m
Single-core wires for PTC temperature sensors	
Cable length	1 m
Cable structure	5 x 0,5 mm <sup>2</sup>
Single wire, material	PVC
Single wire, color	BN/GY
	BN/YE/GN
External cable diameter	1.6 mm ±0.20 mm
Cable resistance	≤ 37.1 Ω/m



1211202

https://www.phoenixcontact.com/us/products/1211202

## Single-core wires for Pt 1000 temperature sensors

Cable length	1 m
Cable structure	3 x 0.5 mm²
Single wire, material	PVC
Single wire, color	BN
	GN
	YE
External cable diameter	1.6 mm ±0.20 mm
Cable resistance	≤ 37.1 Ω/m

#### Single-core wires for communication

chigie delle whose for communication	
Cable length	1 m
Cable structure	2 x 0.5 mm²
Single wire, material	PVC
Single wire, color	ВК
	WH
External cable diameter	1.6 mm ±0.20 mm
Cable resistance	≤ 37.1 Ω/m

# Mechanical properties

## Mechanical data

Insertion/withdrawal cycles	> 10000
Insertion force	< 100 N
Withdrawal force	< 100 N

## Environmental and real-life conditions

#### Ambient conditions

Degree of protection (Vehicle charging inlet)	IP55 (plugged in; when plugged in and ready to operate, the degree of protection is only ensued if both plug-in components are original products from Phoenix Contact or suitable standard-compliant products)
	IP67 (Inner area of vehicle charging inlet)
Ambient temperature (operation)	-40 °C 60 °C
Ambient temperature (storage/transport)	-40 °C 85 °C
Altitude	4000 m (above sea level)

# Standards and regulations

## Standards

Standards/regulations	IEC 62196-2
	IEC 62196-3

# Mounting

Mounting type	Front and rear mounting (0 to 90 degree frontal inclination
	possible)



1211202

https://www.phoenixcontact.com/us/products/1211202

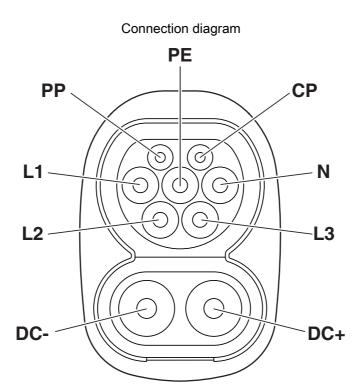
Mounting hole diameter	6.70 mm (ø)
Fixing screws	M6
Screws included in the scope of delivery	none



1211202

https://www.phoenixcontact.com/us/products/1211202

# Drawings

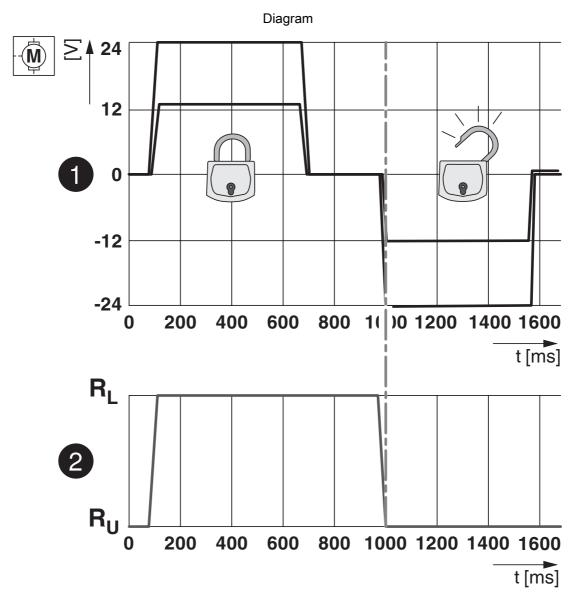


Pin assignment of vehicle charging inlets

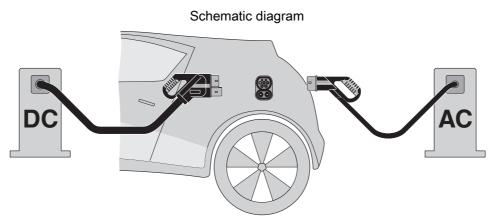


1211202

https://www.phoenixcontact.com/us/products/1211202



Locking states of the locking actuator



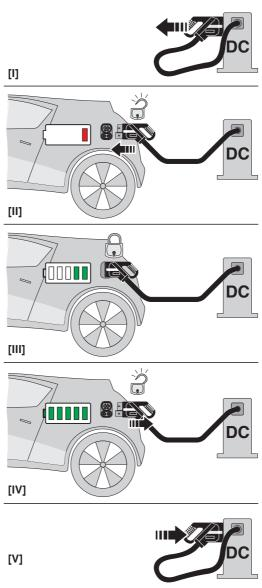
The Combined Charging System (CCS) principle - standard-compliant charging system for electric vehicles, which supports both conventional AC charging and fast DC charging. Both Vehicle Connectors fit into the CCS Vehicle Inlet.



1211202

https://www.phoenixcontact.com/us/products/1211202

# Schematic diagram

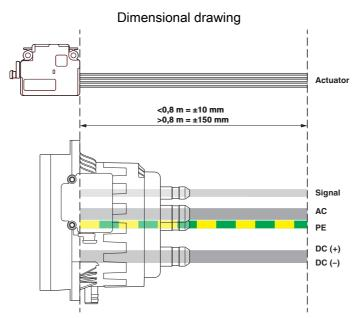


Operating instructions



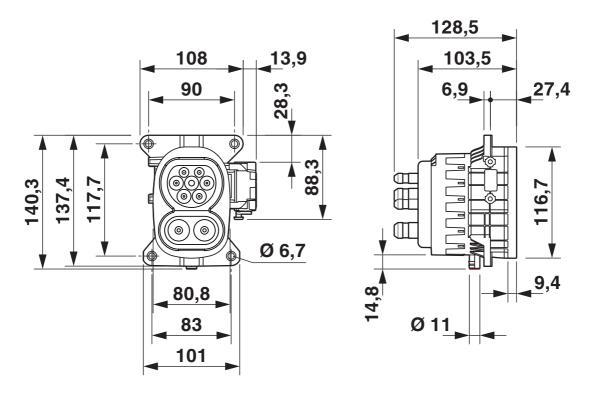
1211202

https://www.phoenixcontact.com/us/products/1211202



Reference points for measuring the line length

## Dimensional drawing

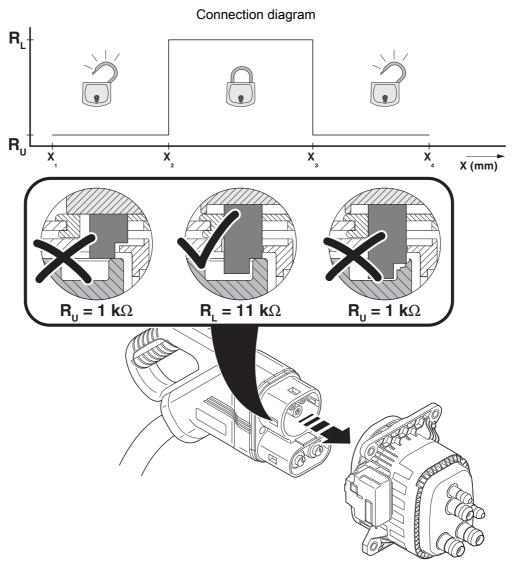


Dimensional drawing



1211202

https://www.phoenixcontact.com/us/products/1211202



**Detection for Vehicle Connector** 

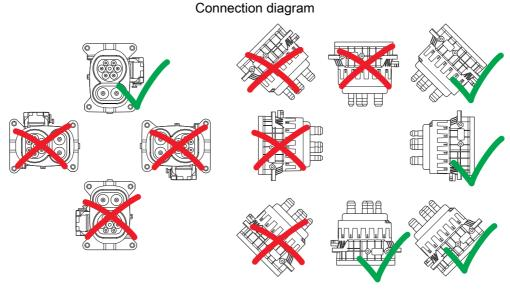


1211202

https://www.phoenixcontact.com/us/products/1211202

# #BU/RD 0,5 mm² BU/GN 0,5 mm² BU/YE 0,5 mm² - BU/BN 0,5 mm²

Block diagram of the locking actuator



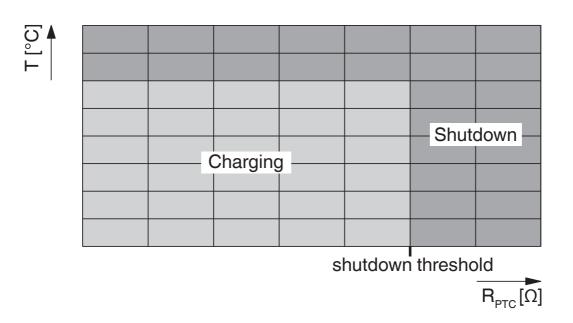
Installation positions



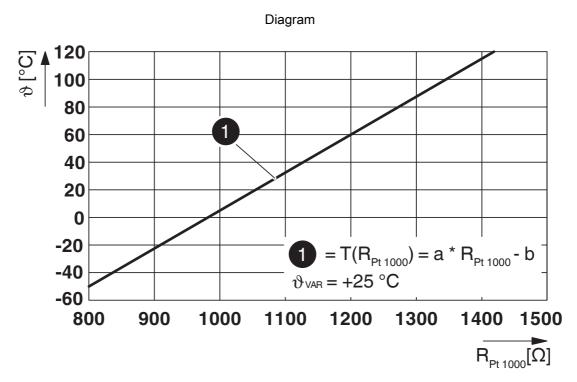
1211202

https://www.phoenixcontact.com/us/products/1211202

## Schematic diagram



Temperature sensor technology resistance range at AC contacts



Pt 1000 characteristic curve at an ambient temperature of 25°C for temperature measurement at the DC contacts



1211202

https://www.phoenixcontact.com/us/products/1211202

# Classifications

## **ECLASS**

ECLASS-11.0	27144706
ECLASS-13.0	27144706
ECLASS-12.0	27144706

## **ETIM**

ETIM 8.0	EC002898



1211202

https://www.phoenixcontact.com/us/products/1211202

# **Environmental Product Compliance**

REACh SVHC	Lead 7439-92-1
	DOTE 15571-58-1
	Dechlorane Plus
China RoHS	Environmentally Friendly Use Period = 10;
	For information on hazardous substances, refer to the



1211202

https://www.phoenixcontact.com/us/products/1211202

## Accessories

## CHARX T2HBI-DUST-COVER-SET - Protective cover

1305486

https://www.phoenixcontact.com/us/products/1305486



CHARX connect universal, Protective cover, Accessories, for vehicle charging inlet, CCS type 2, Plug-on assembly, housing: black

## CHARX T2HI-ELOCK24V - Locking

1331524

https://www.phoenixcontact.com/us/products/1331524



CHARX connect universal, Locking, Accessories, for mounting on vehicle charging inlets, Type 2, IEC 61851-1, Single wires, length: 1 m, locking actuator: 24 V, 4-pos.

Phoenix Contact 2023 © - all rights reserved https://www.phoenixcontact.com

Phoenix Contact USA 586 Fulling Mill Road Middletown, PA 17057, United States (+717) 944-1300 info@phoenixcon.com