

| TOLERANCE<br>UNLESS OTHERWISE<br>SPECIFIED |       |  |  |
|--|-------|--|--|
| .X   | ±0.25 |  |  |
| .XX  | ±0.13 |  |  |
| .XXX                                       | ±0.05 |  |  |

THIS IS A C.A.D. GENERATED DRAWING DO NOT MAKE MANUAL REVISIONS TO MASTER.



ISSUE NUMBER ORIGINAL



## NOTES:

MATERIAL:

HOUSING: THERMOPLASTIC POLYESTER, UL94V-0

SHELL: STEEL, Sn or Ni PLATED

CONTACT: COPPER ALLOY SEE ORDERING GUIDE FOR PLATING

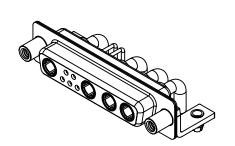
OPERATING TEMPERATURE: -55°C ~ 125°C



SIGNAL CONTACT RESISTANCE: 10mΩ MAX. INSULATOR RESISTANCE:  $5000M\Omega$  min.

**DIELECTRIC** 

WITHSTANDING VOLTAGE: 1000V AC rms



|     | <br> |   |  |
|-----|------|---|--|
|     |      |   |  |
| Hi  | П    | П |  |
| Ø ' | 0    | 0 |  |

## **COMBINATION D-SUB**

YOUR CONNECTION TO QUALITY & SERVICE

EDAC INC TORONTO, ONTARIO CANADA

THESE DRAWINGS AND SPECIFICATIONS ARE THE PROPERTY OF EDAC INC..AND SHALL NOT BE REPRODUCED, OR COPIED OR USED AS THE BASIS FOR THE MANUFACTURE OR SALE OF APPARATUS WITHOUT WRITTEN PERMISSION.

| SW REFERENCE NO.: 630 C  | OMBO ASSEMBLY      |
|--------------------------|--------------------|
| DRAWN: C.B               | DATE: JAN. 01/2019 |
| CHECKED:                 | DATE:              |
| SCALE: (IN C.A.D. 1:1)   | SHEET 1 OF 4       |
| DRAWING NUMBER: 630-9W4- | 640-3N5 ISSUE      |

630-9W4-640-3N5

PART NUMBER:



THIS SERIES FULLY CONFORMS TO THE EUROPEAN UNION DIRECTIVES 2011/65/EU FOR RoHS COMPLIANCY. TOLERANCE UNLESS OTHERWISE SPECIFIED

.X ±0.25 .XX ±0.13 .XXX ±0.05

THIS IS A C.A.D. GENERATED DRAWING DO NOT MAKE MANUAL REVISIONS TO MASTER.



ISSUE NUMBER
ORIGINAL (1)

2W2

○ **(**○ ○ ○ ○ ○ ○

 $\circ$ 

5W1

○ (000) o

3WK3

7W2

(<u>....</u>)

11W1

○ ○ ○ ○ ○ ○ ○ ○ ○

9W4

000000

13W3

21W1

000000....)0

000:::::000

17W5

00000000 8W8 25W3

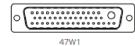
13W6

000:::::000

21W4

36W4





## **COMBINATION D-SUB**

EDAC INC
TORONTO, ONTARIO
CANADA
YOUR CONNECTION TO QUALITY & SERVICE

THESE DRAWINGS AND SPECIFICATIONS
ARE THE PROPERTY OF EDAC INC.,AND
SHALL NOT BE REPRODUCED,OR COPIED
OR USED AS THE BASIS FOR THE
MANUFACTURE OR SALE OF APPARATUS
WITHOUT WRITTEN PERMISSION.

 DRAWN:
 C.B
 DATE:
 JAN. 01/2019

 CHECKED:
 DATE:

 SCALE:
 N.T.S
 SHEET 2 OF 6

 DRAWING NUMBER:
 630-9W4-640-3N5
 ISSUE

630-9W4-640-3N5

SW REFERENCE NO.:

PART NUMBER:

630 COMBO ASSEMBLY



TOLERANCE UNLESS OTHERWISE SPECIFIED .X ±0.25 .XX ±0.13

.XXX ±0.05

THIS IS A C.A.D. GENERATED DRAWING DO NOT MAKE MANUAL REVISIONS TO MASTER.



ISSUE NUMBER ORIGINAL

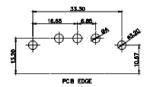
2W2 / 2WK2


3W3 / 3WK3

5W1 Male/Female

24W7 Male/Female



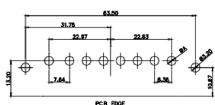




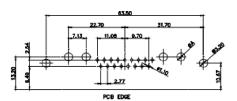


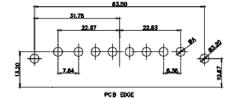
5W5 Male

8W8 Male



7W2 Male/Female





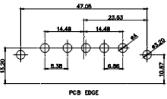
11W1 Male/Female

27W2 Male/Female

21W4 Male/Female

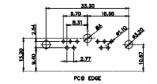


5W5 Female

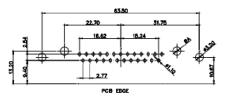


8W8 Female






PCB EDGE

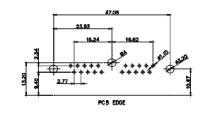


17W2 Male/Female

21W1 Male/Female

PART NUMBER:





## **COMBINATION D-SUB**



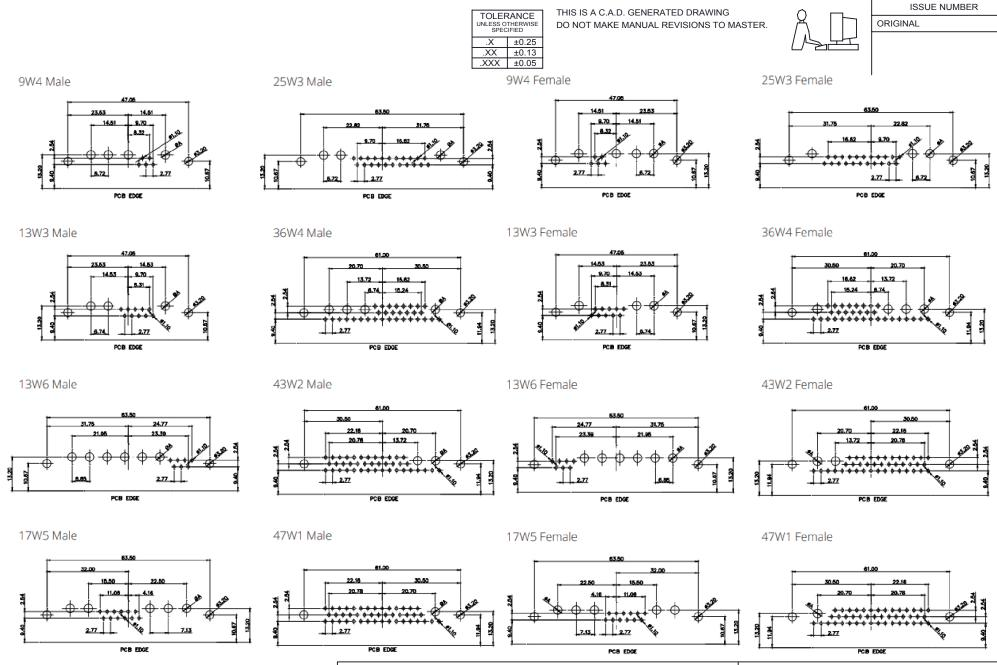


THESE DRAWINGS AND SPECIFICATIONS ARE THE PROPERTY OF EDAC INC..AND SHALL NOT BE REPRODUCED,OR COPIED OR USED AS THE BASIS FOR THE MANUFACTURE OR SALE OF APPARATUS WITHOUT WRITTEN PERMISSION.

PCB EDGE

| SW REFERENCE NO.: 630 COMBO ASSEMBLY |          |         |      |       |       |   |
|--------------------------------------|----------|---------|------|-------|-------|---|
| DRAWN: C.B                           |          | DATE:   | JAN. | 01/20 | 19    |   |
| CHECKED:                             |          | DATE:   |      |       |       |   |
| SCALE: N.T.S                         |          | SHEET   | 3    | OF    | 4     |   |
| DRAWING NUMBER:                      | 630-9W4- | 640-3N5 |      |       | ISSUE | - |

630-9W4-640-3N5





THIS SERIES FULLY CONFORMS TO THE EUROPEAN UNION DIRECTIVES 2011/65/EU FOR RoHS COMPLIANCY.



EDAC INC TORONTO, ONTARIO CANADA

**COMBINATION D-SUB** 

THESE DRAWINGS AND SPECIFICATIONS ARE THE PROPERTY OF EDAC INC.,AND SHALL NOT BE REPRODUCED,OR COPIED OR USED AS THE BASIS FOR THE MANUFACTURE OR SALE OF APPARATUS WITHOUT WRITTEN PERMISSION.

|                       | (4.040.01)5        |  |  |  |
|-----------------------|--------------------|--|--|--|
| SCALE: N.T.S          | SHEET 4 OF 4       |  |  |  |
| CHECKED:              | DATE:              |  |  |  |
| DRAWN: C.B            | DATE: JAN. 01/2019 |  |  |  |
| SW REFERENCE NO.: 630 | COMBO ASSEMBLY     |  |  |  |

DRAWING NUMBER: 630-9W4-640-3N5 **ISSUE** 630-9W4-640-3N5 PART NUMBER: