

LOS-0-90

~10° x 40° oval beam optimized for Osram Oslon Square EC. 14.3 mm high assembly. Variant with beam direction rotated 90°.

TECHNICAL SPECIFICATIONS:

Dimensions	Ø 21.6 mm
Height	14.3 mm
Fastening	glue, pin
ROHS compliant	yes 🕕



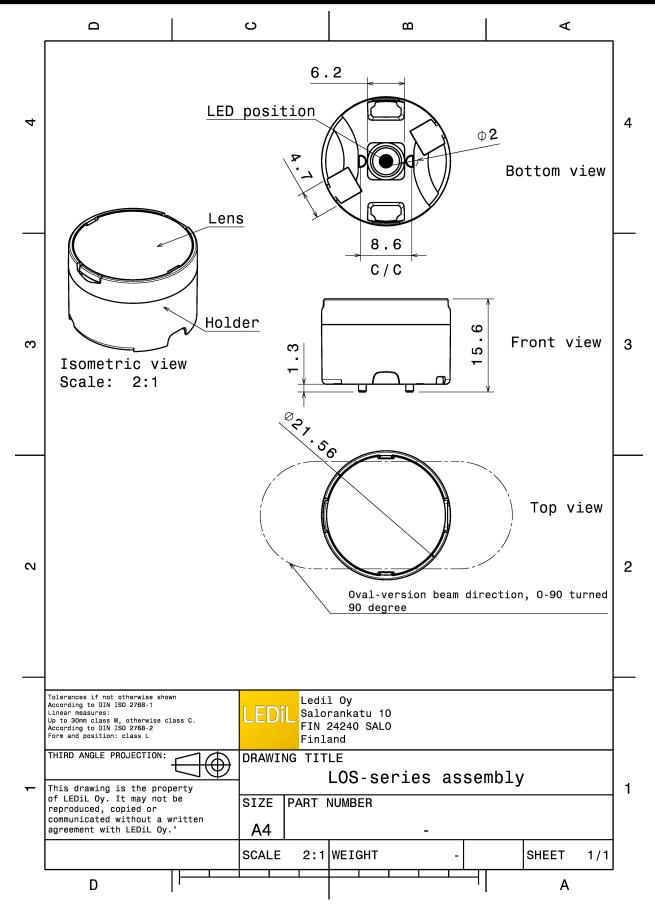
MATERIAL SPECIFICATIONS:

Component	Туре	Material	Colour	Finish
LXP2-O-90	Single lens	PMMA	clear	
LEILA-HLD-OSL	Holder	PC	white	

ORDERING INFORMATION:

Component		Qty in box	MOQ	MPQ	Box weight (kg)
CP12415_LOS-O-90	Single lens	1680	336	112	9.1
» Box size: 480 x 280 x 300 mm					

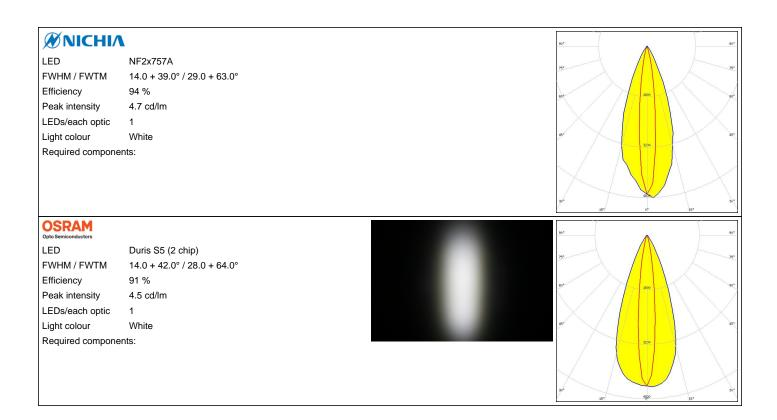




See also our general installation guide: www.ledil.com/installation_guide



PHOTOMETRIC DATA (MEASURED):





PHOTOMETRIC DATA (SIMULATED):

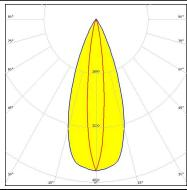
WNICHIA

LED NF2x757G

FWHM / FWTM 13.0 + 40.0° / 28.0 + 63.0°

Efficiency 91 % Peak intensity 4.5 cd/lm LEDs/each optic Light colour White

Required components:



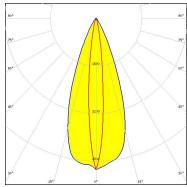
WNICHIA

LED NFSW757H

FWHM / FWTM 12.0 + 40.0° / 26.0 + 61.0°

Efficiency 94 % Peak intensity 5.1 cd/lm LEDs/each optic 1 White Light colour

Required components:

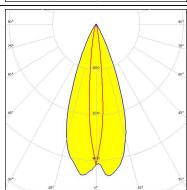


OSRAM Opto Semiconductor

OSLON Square EC LED FWHM / FWTM 11.0 + 41.0° / 24.0 + 60.0°

Efficiency 94 % Peak intensity 5.4 cd/lm LEDs/each optic 1 Light colour White

Required components:



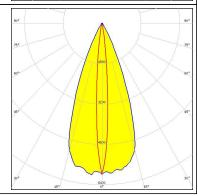
OSRAM

LED OSLON SSL 150

FWHM / FWTM 9.0 + 42.0° / 18.0 + 59.0°

Efficiency % Peak intensity 6 cd/lm LEDs/each optic White Light colour

Required components:





PHOTOMETRIC DATA (SIMULATED):

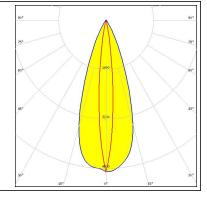
OSRAM Opto Semiconductors

LED OSLON SSL 80

FWHM / FWTM 11.0 + 38.0° / 23.0 + 60.0°

Efficiency %
Peak intensity 4.9 cd/lm
LEDs/each optic 1
Light colour White

Required components:





GENERAL INFORMATION:

NOTE: The typical beam angle will be changed by different color, chip size and chip position tolerance. The typical total beam angle is the full angle measured where the luminous intensity is half of the peak value.

MATERIALS:

As part of our continuous research and improvement processes, and to ensure the best possible quality and availability of our products, LEDiL reserves the right to change material grades without notice.

PRODUCT DATA USER AGREEMENT AND DISCLAIMER:

The measured data in the provided downloadable LEDiL Product Datasheets and Mechanical 2D-Drawings is rounded and provided as reference for planning. LEDiL Oy's optical specifications have been verified by conducting performance testing of the products in accordance with the company's quality system. The reported data are averaged results of multiple measurements with typical variation. LEDiL Oy reserves the right to without prior notification make changes and improvements to its products.

LEDiL Oy assumes neither warranty, nor guarantee nor any other liability of any kind for the contents and correctness of the provided data. The provided data has been generated with highest diligence but the provided data may in reality not represent the complete possible variation range of all intrinsic parameters. Therefore, in certain cases a deviation from the provided data could occur.

LEDiL Oy reserves the right to undertake technical changes of its products without further notification which could lead to changes in the provided data. LEDiL Oy assumes no liability of any kind for the possible deviation from any provided data or any other damage resulting from the usage of the provided data.

The user agrees to this disclaimer and user agreement with the download or usage of the provided files.

LEDIL Oy

Joensuunkatu 13 FI-24240 SALO Finland

LEDiL Inc.

228 West Page Street Suite D Sycamore IL 60178 USA

Ledil Optics Technology (Shenzhen) Co., Ltd.

405, Block B Casic Motor Building Shenzhen 518057 P.R.CHINA

Local sales and technical support

www.ledil.com/ where_to_buy

Shipping locations

Salo, Finland Hong Kong, China

Distribution Partners

www.ledil.com/ where_to_buy