
Order Number 63904-3400







FEATURES

- Directly adapts to most automatic wire processing machines
- Quick punch removal with the push of a button for fast and easy tooling change
- Applicator designed to industry-standard mounting and 135.80mm (5.346") shut height
- Quick setup time; plus, the crimp height, track and feed adjustments can be set without removing the applicator from the press
- Fine adjustment allows users to achieve target with little effort by adjusting in increments of 0.015mm (.0006") for conductor crimp height and 0.063mm (.0025") for insulation height
- Independent adjustment rings allow users to quickly adjust the conductor or insulation crimp height without affecting each other

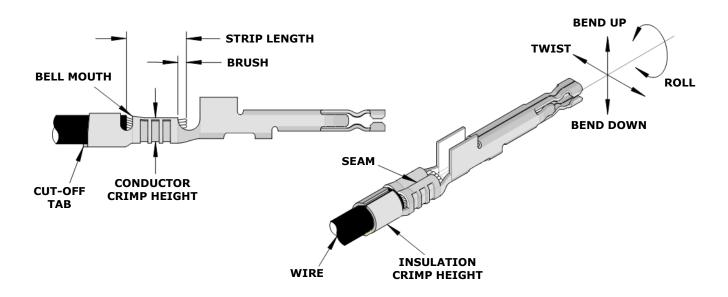
SCOPE

Products: Ultra-Fit Tangless Crimp Terminals, 20-22 AWG (UL1061) Wires.

Terminal Order No.		Wire Size					Strip Length	
		AWG	mm²	Type	mm	In.	mm	In.
172253-6111	172253-6112		ı	UL1061	1.22-1.50	.048059	3.50-4.00	.138158
172253-7123		20-22						
	172253-6111	T	Terminal Order No. AWG 172253-6111 172253-6112 20-22	Terminal Order No.	Terminal Order No. AWG mm² Type	Terminal Order No. Wire Size UL1061 Wire is	Terminal Order No.	Terminal Order No. Wire Size UL1061 Wire is Recommended Strip L

Note: Oiler (Order No. 63801-7240) is required to crimp these terminals. See FineAdjust manual (Order No. 63800-4900).

DEFINITION OF TERMS



The above terminal drawing is a generic terminal representation. It is not an image of a terminal listed in the scope.

Doc. No: 639043400 Release Date: 03-20-19 UNCONTROLLED COPY Page 1 of 6

Revision: E Revision Date: 09-21-21

CRIMP SPECIFICATION

Terminal Series No.	Bell N	louth	Cut-Off Tal	Maximum	Conductor Brush	
	mm	In.	mm	In.	mm	In.
172253	0.30-0.70	.012028	0.20	.008	0.00-1.00	.000039

Terminal Series No.	Dand III	Band Dawn	Turiot	D-11	Punch Width mm (Ref)					
	вепа Ор	Bend Down	Twist	Roll	Conductor		Insulation		Seam	
5611651161	Degree (Max)		Degree (Max)		mm	In.	mm In.			
172253	3	3	3	5	1.60	.063	1.80	.071	Seam shall not be open and no wire allowed out of the crimping area	

After crimping, the conductor profile should measure the following:

	Wire Size			Conc	Pull Force Minimum			
Terminal Series No.			Crimp Height				Crimp Width	
	AWG	mm²	mm	In.	mm	In.	N	Lb.
172253	20	_	0.82-0.92	.032036	1.60-1.70	.063067	57.9	13
	22	_	0.73-0.83	.029033	1.60-1.70	.063067	35.6	8

	Wine	C!	Insulation				
Terminal Series No.	Wire Size		Crimp He	ight (Max)	Crimp Width (Ref)		
	AWG	mm²	mm	In.	mm	In.	
172253	20	_	1.80	.071	1.85	.073	
	22	_	1.60	.063	1.85	.073	

Tool Qualification Notes

- 1. Pull force should be measured with no influence from the insulation crimp.
- 2. The above specifications are guidelines to an optimum crimp.
- 3. Oiler (63801-7240) required to crimp terminals to improve tooling life and also to minimize the crimp extrusions. See 63800-4900 FineAdjust manual.

Doc. No: 639043400 Release Date: 03-20-19 **UNCONTROLLED COPY** Page 2 of 6 Revision Date: 09-21-21

Revision: E

NOTES

- 1. Molex recommends that an extra perishable tooling kit be maintained at your facility.
- 2. Verify tooling alignment by hand cycling the press and applicator before crimping under power. Check that all screws are tight.
- 3. Slugs, terminals, dirt and oil should be kept clear of the work area.
- 4. Wear safety glasses at all times.
- 5. For recommended maintenance, refer to the FineAdjust manual.

WARNINGS

CAUTION: This applicator must be installed in a press with a standard shut height of 135.80mm (5.346"). Tooling damage could result at a lower setting.

CAUTION: To prevent injury, never operate this applicator without the guards supplied with the press or wire-processing machine in place. Reference the press or wire processing manufacturer's instruction manual.

CAUTION: Molex tooling crimp specifications are valid only when used with Molex terminals and tooling manufactured by Molex and sold by Molex or authorized distributors ("Molex Tooling"). When using tooling other than Molex Tooling with Molex-specific connector systems listed in our ATS documents, the Molex Tooling qualification does not apply, and the responsibility for full qualification of the connector system is that of the customer. Molex accepts no liability for connector performance or tooling support where tooling other than Molex Tooling is used or where Molex Tooling is modified.

Doc. No: 639043400 Release Date: 03-20-19 **UNCONTROLLED COPY** Page 3 of 6

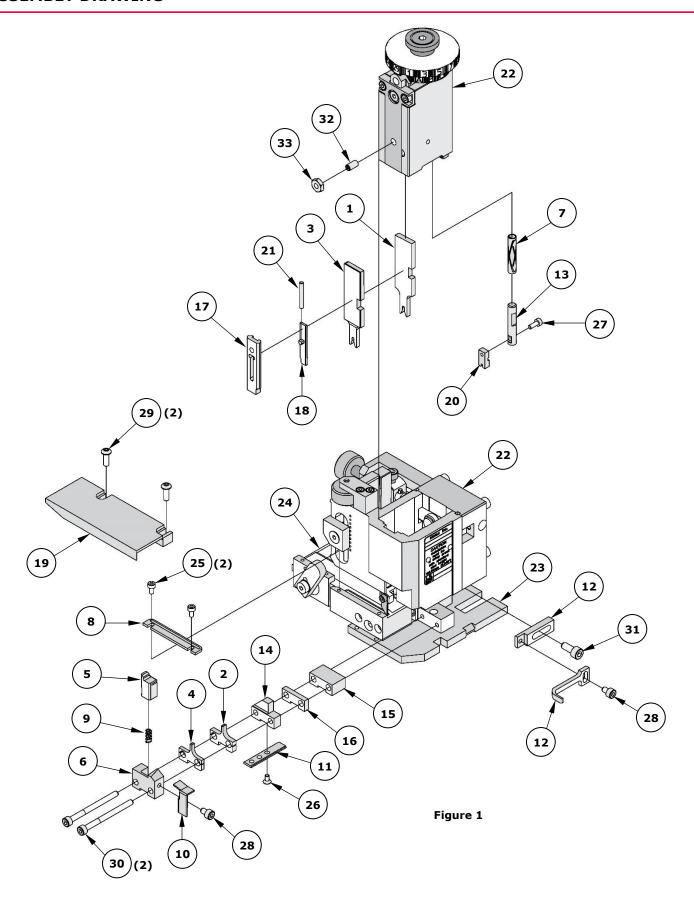
Revision: E Revision Date: 09-21-21

PARTS LIST

	FineAdjust Applicator 63904-3400									
Item	Order No.	Engineering No.	Description	Quantity						
		Perish	able Tooling							
	63904-3470	63904-3470	Tool Kit (All "Y" Items)	REF						
1	63444-1639	63444-1639	Conductor Punch	1 Y						
2	63445-1673	63445-1673	Conductor Anvil	1 Y						
3	63454-1802	63454-1802	Insulation Punch	1 Y						
4	63456-0132	63456-0132	Insulation Anvil	1 Y						
5	63443-0002	63443-0002	Front Cut-Off Plunger	1 Y						
6	63443-0012	63443-0012	Front Plunger Retainer	1 Y						
		Other	Components							
7	11-17-0022	1739-21	Hold Down Spring	1						
8	11-18-4083	60707-8	Feed Guide	1						
9	11-24-1067	4996-4	Cut-Off Plunger Spring	1						
10	63443-0009	63443-0009	Front Scrap Chute	1						
11	63443-0024	63443-0024	Key	1						
12	63443-0090	63443-0090	Wire Stop	1						
13	63443-0093	63443-0093	Shank	1						
14	63443-1716	63443-1716	Height Spacer (18.60mm)	1						
15	63443-2214	63443-2214	Spacer (14.00mm)	1						
16	63443-2319	63443-2319	Spacer (3.95mm)	1						
17	63443-2802	63443-2802	Front Plunger Striker	1						
18	63443-2911	63443-2911	Striker Plunger	1						
19	63443-6115	63443-6115	Rear Cover	1						
20	63443-7138	63443-7138	Terminal Hold Down	1						
21	63600-0021	63600-0021	Striker Plunger Spring	1						
			Frame							
22	63800-4901	63800-4901	Тор	1						
23	63801-3281	63801-3281	Base	1						
24	63801-4650	63801-4650	Track	1						
		Н	ardware							
25	_		M3 by 6 Long SHCS	2*						
26	_	_	M3 by 6 Long FHCS	1*						
27	_		M3 by 8 Long SHCS	1*						
28	_		M4 by 6 Long SHCS	2*						
29	_	_	M4 by 12 Long BHCS	2*						
30	_	_	M4 by 50 Long SHCS	2*						
31	_	_	M5 by 12 Lg SHCS	1*						
32	_	_	#10-32 by 3/8"Long Flat Point SSS	1*						
33	_	_	#10-32 Hex Jam Nut	1*						
	* Available from an industrial supply company.									

Doc. No: 639043400 Release Date: 03-20-19 **UNCONTROLLED COPY** Page 4 of 6 Revision: E Revision Date: 09-21-21

ASSEMBLY DRAWING



Doc. No: 639043400 Release Date: 03-20-19 **UNCONTROLLED COPY** Page 5 of 6 Revision: E Revision Date: 09-21-21

FineAdjust Applicator for Ultra-Fit Tangless Crimp Terminals

Application Tooling Support

Phone: (402) 458-TOOL (8665)
E-Mail: applicationtooling@molex.com
Website: www.molex.com/applicationtooling

Molex is a registered trademark of Molex, LLC in the United States of America and may be registered in other countries; all other trademarks listed herein belong to their respective owners.

Doc. No: 639043400 Release Date: 03-20-19 UNCONTROLLED COPY Page 6 of 6

Revision: E Revision Date: 09-21-21