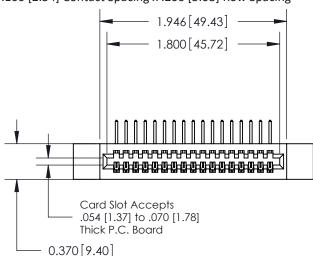
Mounting Option

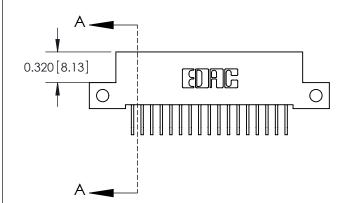
12-.128 (3.25) Dia. Side Mounting Holes

Contact Detail

558-90 Degree Bend (Code 541 Contacts)

.100 [2.54] Contact Spacing x .200 [5.08] Row Spacing






See Accompanying Pages for:

- **Contact Bend Details**
- **Mounting Options**



.240 [6.10] Point of Contact-



842/892 Series High Temp Card Edge Connector Part Number: 892-017-558-112



| ACAD REFERENCE NO. 842 ENG MASIER | | |
|-----------------------------------|------------------|--|
| DRAWN: J.LEE | DATE: OCT. 06/09 | |
| CHECKED: | DATE: | |
| SCALE: NTS | SHEET 1 OF 3 | |
| DRAWING NUMBER | ISSUE | |

SECTION A-A

842 Assembly

THIS IS A C.A.D. GENERATED DRAWING DO NOT MAKE MANUAL REVISIONS TO MASTER

ORIGINAL (1)



| 842/892 Series High Temp Card Edge Connector Contact Bend Detail | | ACAD REFERENCE NO. 842 ENG MASTER | | | |
|---|---|-----------------------------------|-------------|-------------------------|--------|
| | | DRAWN: | J.LEE | DATE: OCT. 06/09 | |
| | | CHECKE |): | DATE: | |
| EDAC INC | THESE DRAWINGS AND SPECIFICATIONS ARE THE PROPERTY OF EDAC INCAND | SCALE: | NTS | SHEET : | 2 OF 3 |
| TORONTO, ONTARIO | SHALL NOT BE REPRODUCED, OR COPIED OR USED AS THE BASIS FOR THE | DRAWING | NUMBER | | ISSUE |
| YOUR CONNECTION TO QUALITY & SERVICE | MANUFACTURE OR SALE OF APPARATUS WITHOUT WRITTEN PERMISSION. | 8 | 42 Assembly | | 1 |

THIS IS A C.A.D. GENERATED DRAWING
DO NOT MAKE MANUAL REVISIONS TO MASTER



ISSUE NUMBER

ORIGINAL

1



| 842/892 Series High Temp Card Edge Co Mounting Options | DRAWN: J.LEE DATE: OCT. 06/09 CHECKED: DATE: |
|--|---|
| EDAC INC THESE DRAWINGS AND S ARE THE PROPERTY OF | |
| | DUCED,OR COPIED DRAWING NUMBER ISSUE |
| YOUR CONNECTION TO QUALITY & SERVICE WITHOUT WRITTEN PERMI | |