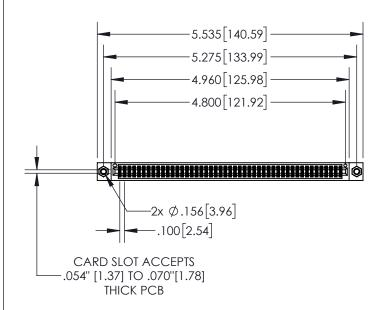
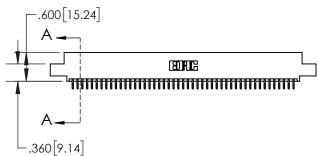
Contact Dimensions:

556-Extender Board Bend (Code 520 Contacts)
See Sheet 2 for Contact Code 555, 556, 558, 559, 560 Dimensions





845/895 SERIES HIGH TEMP CARD EDGE CONNECTOR PART NUMBER: 895-094-556-507

YOUR CONNECTION TO QUALITY & SERVICE

| | ACAD REFERENCE NO | . 845-ENG-MASTER |
|---|---------------------|------------------|
| | DRAWN: R.STA.MONICA | DATE:MAY.16/2017 |
| | CHECKED: | DATE: |
| | SCALE: 1:2 | SHEET 1 OF 2 |
| D | DRAWING NUMBER | ISSUE |

845-ENG-MASTER

-.200 [5.08]

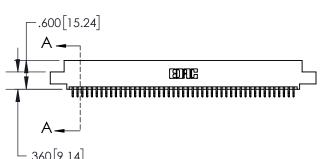
.370 9.40

SECTION A-A

.160 4.06

POINT OF **CONTACT** 1

| | 220[0.20 | 1 |
|--|------------------------|--------|
| | .330[8.38] CARD SLC | l T |



INSULATOR MATERIAL: THERMOPLASTIC, UL 94V-0 CONTACT MATERIAL; COPPER TIN ALLOY

CONTACT PLATING: GOLD ON THE MATING AREA, TIN PLATING ON THE CONTACT TAILS, NICKEL UNDERPLATE







- INSULATOR MATERIAL: THERMOPLASTIC POLYESTER, UL 94V-0 DAP MATERIAL AVAILABLE UPON REQUEST
- CONTACT MATERIAL; COPPER ALLOY

CONTACT PLATING: GOLD ON THE MATING AREA, TIN PLATING ON THE CONTACT TAILS, NICKEL UNDERPLATE

845/895 SERIES HIGH TEMP CARD EDGE CONNECTOR CONTACT CODE 555,556,558,559,560 DIMENSIONS

YOUR CONNECTION TO QUALITY & SERVICE

| | ACAD REFERENCE NO. 845-ENG-MASTER | | | |
|---|-----------------------------------|------------------|--|--|
| | DRAWN: R.STA.MONICA | DATE:MAY.16/2017 | | |
| | CHECKED: | DATE: | | |
| | SCALE: 1:1 | SHEET 2 OF 2 | | |
| D | DRAWING NUMBER | ISSUE | | |

845-ENG-MASTER